
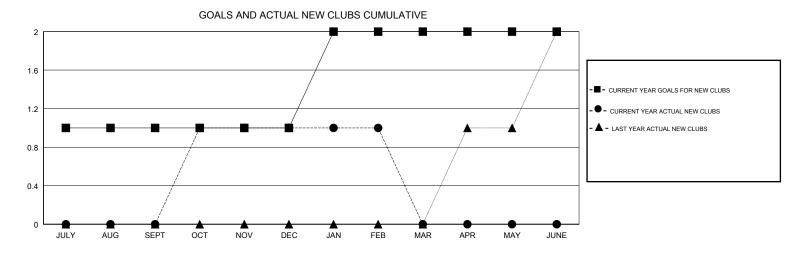


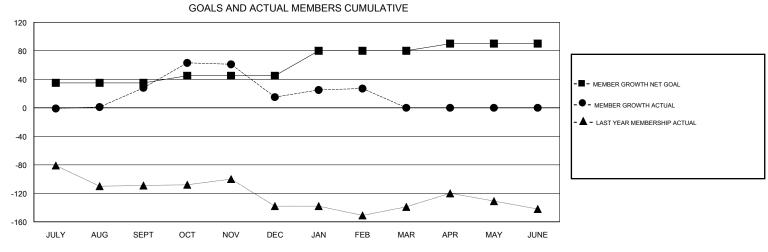
MONTHLY MEMBERSHIP PROGRESS REPORT

District 2 X1

Results as of: 02/28/2019







DROPPED CLUBS: 2		36 CLUBS OF 59 ADDED 1 OR MORE NEW MEMBERS	GENDER DISTRIBUTION MALE 1,195 (66.35%) FEMALE 606 (33.65%)		
DROPPED MEMBERS			Women Percentage Fiscal	Year Goal: 40%	
DECEASED	11	CLICK HERE FOR CUMULATIVE MEMBERSHIP DATA	TOTAL FAMILY UNIT MEMBERS		299
CLUB CANCELLED	28		FAMILY MEMBERS PAYING HALF		450
OTHER	145				156
TOTAL	184				